
Cow Hitch or Lark's Head

The Cow Hitch is also known as the Lark's Head. It is just two half-hitches tied in opposite directions. It is perhaps the least secure of any hitch as you need to apply equal strain to both ends to make sure that the knot is secure. However an extra tuck can change this insecure knot into a very secure one, the Pedigree Cow.

How to tie a Cow Hitch







(A) - (B) Double a length of rope


to form a bight. Pass this bight up through the ring or around the pole (from back to front). Make sure the bight is nice and wide and sits either side of the long ends that you are not using (standing parts)

C) - (D) Pull th bight.

Pull the standing parts up through the









How to tie a Pedigree Cow Hitch

If only one end of the rope is going to take some strain you can use a Pedigree Cow Hitch.

Repeat as above. Now take the end of the rope and pass it between the bight and the ring (F) - (H) .





(I) - (J) Pass it all the way through and then pull on the standing part to secure the knot.

Scouting Resources http://www.scoutingresources.org.uk/ © Darren Dowling – webmaster@scoutingresources.org.uk

